

ROOTS MULTICLEAN LIMITED

Research Report

OVERVIEW

Established in the year 1997.

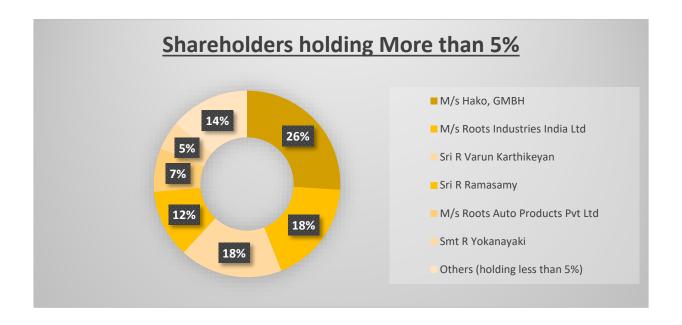
India's first
Mechanized
Cleaning
Equipment
manufacturer



It has over 35,000 active customers across India & Global markets

Recipient of Indian Government's EEPC Award for 6 times in a row since 2011. Its product range includes
Scrubbers, High-pressure
washers, Industrial
vacuum cleaners, steam
cleaners, etc.

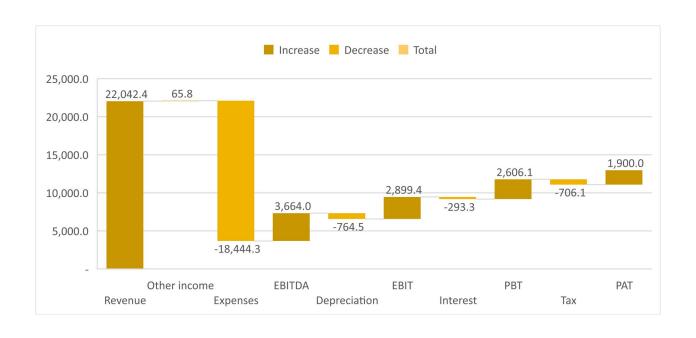
SHAREHOLDING PATTERN



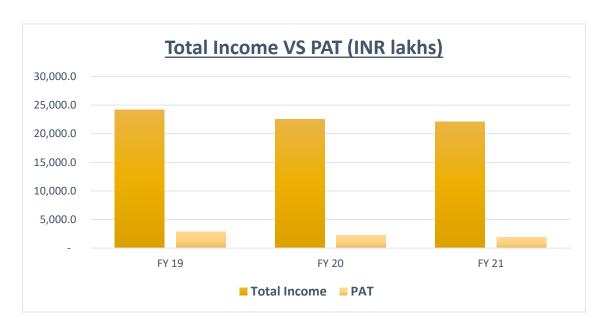
FINANCIAL ANALYSIS

FINANCIALS

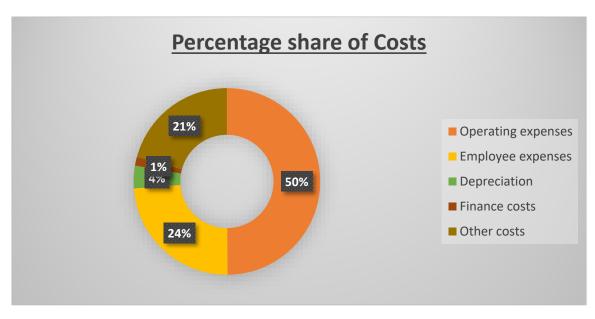
(Figures in INR Lakhs)







Division of Costs



VALUATION

Year to March	FY21
P/E	32.11
Diluted P/E	32.11
<i>EPS</i>	95
Diluted EPS	95
Y-o-Y growth (%)	-1.96
Debt/Equity	0.60
Debt/EBIDTA	2.89
Book Value (Rs)	1,76,13,76,573
Book Value per share	880.68

RATIO

Year to March	FY21
RoAE (%)	6.74
RoCE (%)	14.86
Current Ratio	1.83
Debt/Equity	0.60
Debt/EBIDTA	2.89

CASH FLOW:

(Figures in INR Lakhs)

Operating Activities	FY21	
Net profit before Tax	2,606.08	
Add: Depreciation	764.52	
Interest Received	(54.23)	
Interest Expense	293.34	
Others	12.61	
Gross Cash Flow	3,622.33	
Less: WC changes	656.49	
Operating Cash flow	4,278.82	
Income tax paid	(675)	
Net Operating Cash Flow	3,603.82	

Investing Activities	FY21
Sale/Purchase of	(2034.68)
Property, other assets, etc	
Interest Received	54.23
Net Investing Cash Flow	(1,980.45)

Financing Activities	FY21
Interest paid	(293.34)
Redemption of Borrowing/Dividend paid	(766.26)
Net Financing Cash Flow	(1,059.60)

Cash & Cash Equivalent at the beginning of the year	210.23
Net Cash & Cash Equivalents during the year	563.76
Cash & Cash Equivalents at the end of the year	773.99













